

## **GOVERNANCE**

#### **MANDATE**

Provide a safe, cost-effective and environmentally responsible service from coast to coast in both official languages

#### **SHAREHOLDER**

Government of Canada / Minister of Transport

#### **BOARD OF DIRECTORS**

13 Members appointed by the Government (3 vacancies)



## VIA RAIL'S SERVICES (2016 - PRELIM.)



REGIONAL SERVICES

Train Revenues \$5.2 M

**Passengers 71,118** 



LONG
DISTANCE
The Canadian

Train Revenues \$53 M

Passengers 93,193



LONG
DISTANCE
The Ocean

Train Revenues \$9.6 M

Passengers 77,613



CORRIDOR

**Train Revenues** 

\$226 M

**Passengers** 

3.7 M

### **VIA Rail passengers**

- **2016**: 3,974,004 (+4.1%)
- **2015**: 3,817,871 (+0.5%)
- **2014**: 3,800,179 (-2.3%)





## VIA RAIL IN THE MARITIMES

### ATLANTIC'S BEST WINDOW: THE OCEAN

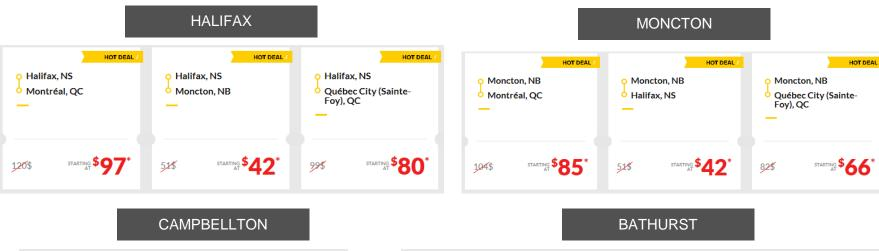
### FIRST TRIP: JULY 3, 1904

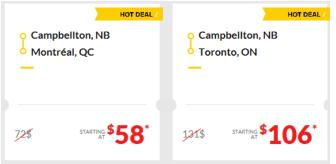
- Fresh meals, regional specialties and Canadian wines while the landscape unfolds around you
- 1,346 kilometers 28 stops: along the St. Lawrence River, crosses the Matapédia valley and links the cities of Campbellton, Moncton, Truro and Halifax
- **Wi-Fi available** in the service car
- **3 departures/week** between Montréal and Halifax
- Sleeper Plus
  - Includes meals
- **Fares** 
  - Economy starting at 120\$ up to \$281
  - Sleeper Plus starting at \$358 (off-peak) up to \$530 (peak)

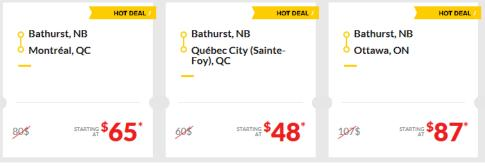


## **CURRENT OFFER – EXPIRES FEB 6TH**

#### **ECONOMY**



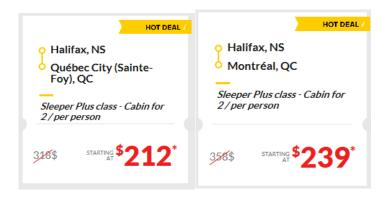




## **CURRENT OFFER - EXPIRES FEB 6TH**

#### **SLEEPER PLUS**

#### HALIFAX



#### MONCTON



#### CAMPBELLTON



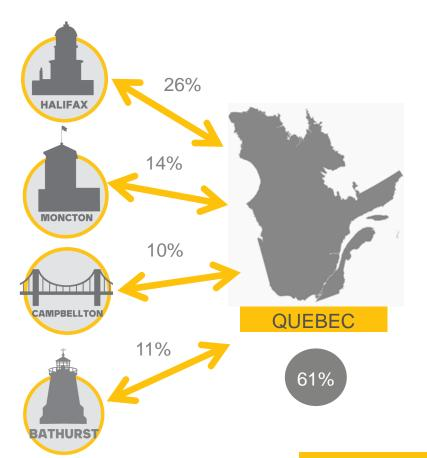
## **CURRENT SERVICE IN THE MARITIMES**

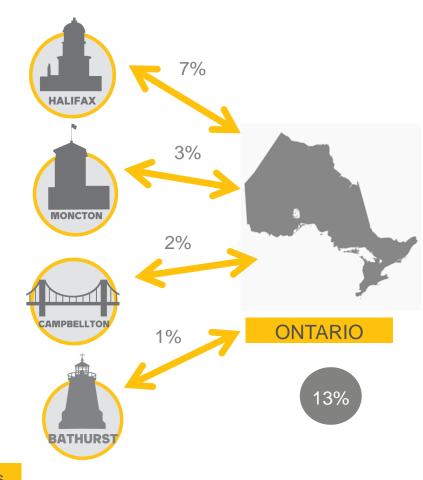
Train # 14 – Leaves Montréal Wednesdays, Fridays and Sundays at 7:00 p.m.



Train # 15 – Leaves Halifax Wednesdays, Fridays and Sundays at 1:00 p.m.

## **MARITIME TRAFFIC**





77,613 Passsengers

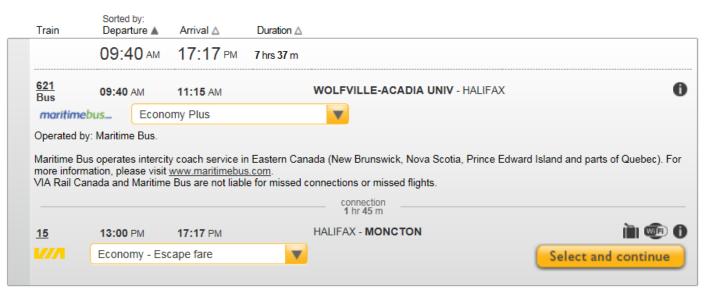
## **INTERMODALITY – MARITIME BUS**

Maritime Bus connections across the region

#### From WOLFVILLE-ACADIA UNIV to MONCTON



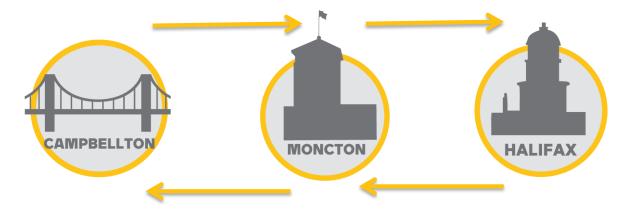




# PLANNING FUTURE SERVICES IN THE MARITIMES

1. Regional services

1 early morning departure / day (Monday to Friday)



1 late afternoon departure / day (Monday to Friday)

2. Halifax Commuter Rail Service
Discussions with the Halifax Regional Municipality

<sup>\*</sup> Both services to run on CN tracks

## **VIA RAIL IN HALIFAX**

- Station built in 1928
- Number of employees: Peak: 94 / Off Peak: 58
- In 2016
  - 15,683 passengers departed from Halifax
  - 15,960 passengers arrived in Halifax



## **HOLIDAY SEASON PERFORMANCE**

- > From December 18th to January 6th
- ≥ 24 trains 6 additional departures for the 3<sup>rd</sup> consecutive year
- > 7,600 passengers up 2.7% compared to 2015

#### Most popular destinations









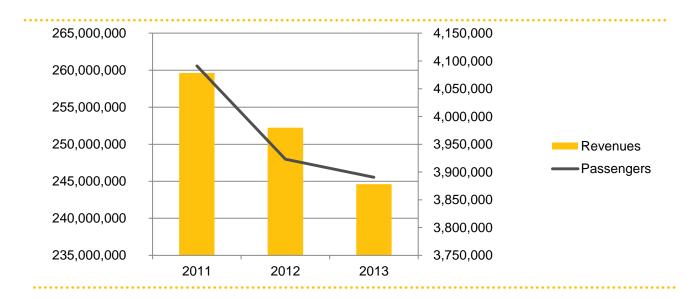




## **VIA RAIL'S TRANSFORMATION**

# MAY 2014 - THE OBSERVATION: SOMETHING HAS TO CHANGE

#### **REVENUES AND RIDERSHIP 2011-2013**




## **VISION 2020**

- Grow both revenues and ridership by focusing on the customer and the employees
- Develop a strategy to ensure long term viability: focus on what we control

### WHAT VIA RAIL CONTROLS: OUTSTANDING CUSTOMER SERVICE

- On Train Services
- > In Stations
- Customer Centers
- Customer Relations





#### WHAT VIA RAIL CONTROLS: BE AN EMPLOYER OF CHOICE

40% of our employees will be retiring over the next five years

#### **Priorities**

- Attract and develop talent
- Diversity and inclusion
- Health and well-being
- Employee engagement

#### 2020 Objectives

- Increase the talent pool
- Increase gender diversity to 50% for management positions
- Hire 10% from Armed Forces, veterans and reservists

## LISTENING TO EMPLOYEES AND CLIENTS









@josh\_flower @viarailcanada Happy you enjoy the veggie b'fast. Always a challenge to please all. So, nice to know when we please some.yds

**EMPLOYEE MEETINGS** 

**ENGAGING WITH CLIENTS** 

## WHAT VIA RAIL DOESN'T CONTROL: FREQUENCIES

#### Added since 2014

- 1 daily return train between Montreal and Toronto
- 2 daily return trains between Ottawa and Toronto
- 1 weekend train between Toronto and Windsor
- 2 daily returns between Ottawa and Quebec City
- 3 daily returns between Quebec City and Ottawa

# CAMPBELLTON











#### In planning

- 1 daily return-trip between Campbellton and Moncton
- 1 daily return between Moncton (NB) and Halifax (NS)
- 3 daily returns to Quebec City
- 2 daily returns between Toronto and London
- 1 daily return between Toronto and Stratford
- 2 daily returns between Windsor and Sarnia





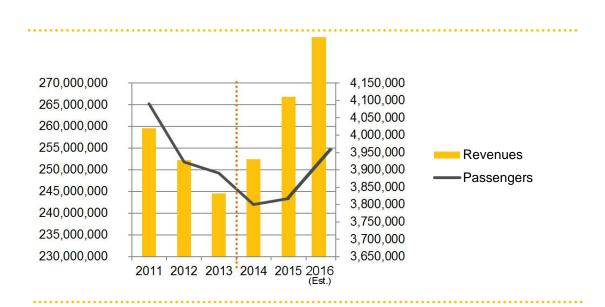






### **END OF 2016 - CHANGE IS UNDER WAY:**

#### **REVENUES AND RIDERSHIP 2014-2016**



### **LONG TERM STRATEGY: SUSTAINABLE MOBILITY**

- Meeting customer needs
  - Simplicity
  - Flexibility
  - Accessibility
  - Efficiency
  - Reliability



Inter-modality – a simplified travel experience



Inter-operability – maximizing infrastructure usage



A new corridor fleet



#### Dedicated passenger rail tracks

- Frequencies
- Speed
- Reliability



# VIA RAIL'S DEDICATED TRACKS PROJECT

## **DISCLAIMER**

- The project for dedicated passenger rail is a VIA Rail management initiative and does not reflect Government of Canada policy or decisions.
- This data is part of a VIA Rail senior management project and is provided solely for information purposes. Certain information – financial or other – is preliminary and represents possible alternatives for this project.

## PROJECT SUMMARY & BENEFITS / QUEBEC-MONTREAL-OTTAWA-TORONTO

COST

## \$4.0 BILLION

LEVERAGES \$1.5B INVESTMENT IN CORRIDOR FLEET



**ELECTRIFICATION: ADDITIONAL \$2B+** 



HOW

WHEN



4 YEAR
DEPLOYMENT

**CORRIDOR RIDERSHIP** 



#### **BENEFITS**

CARBON EMISSIONS AVOIDED WITH DIESEL:

10.3 MILLION tCO2e
BY 2050



IF ELECTRIFIED:

13.9 MILLION tCO2e
BY 2050

EQUIVALENT TO REMOVING 2.3M CARS FROM THE ROAD FOR A FULL YEAR EQUIVALENT TO REMOVING 3.1M CARS
FROM THE ROAD FOR A FULL YEAR

**50,000** PERSON-YEARS OF CONSTRUCTION RELATED JOBS



334,400

PERMANENT PERSON-YEARS OF JOBS RESULTING FROM IMPROVED ECONOMIC GROWTH OVER THE PROJECT'S LIFECYCLE

TRIPLE THE NUMBER OF TRAINS PER DAY IN THE CORRIDOR IMPROVE ON-TIME PERFORMANCE TO

**OVER 95%** 

REDUCE TRIP TIMES

1/4

**GOVERNMENT OF CANADA SUBSIDY FOR CORRIDOR SERVICES** 

FOR VIA RAIL NOW:

\$150 MILLION

FOR VIA RAIL WITH DEDICATED TRACKS:

**\$0** (BY 2024)

#### **HFR'S IMPACT ON THE MARITIMES**

Achieving profitability in VIA Rail's services in the Corridor



Additional funds to invest in other services





## **ENVIRONMENTAL IMPACT**

## **ENVIRONMENTAL IMPACT**

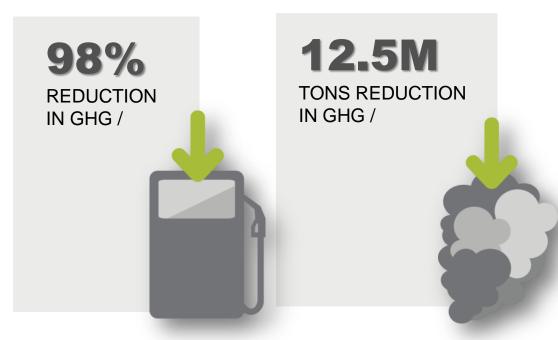


#### GREENHOUSE GAS EMISSIONS (PER KM OF TRAVEL)

<u>*</u>	_	HFR - Electric	5.03 g/Passenger-Km
		HFR - New Diesel	34.54 g/ Passenger-Km
		HFR – Actual Diesel	47.02 g/Passemger-Km
$\Rightarrow$			156.55 g/Passenger-Km
×			180.49 g/Passenger-Km

# 2020 SUSTAINABLE MOBILITY STRATEGY





# FEDERAL BUDGET 2016: GROWING THE MIDDLE CLASS

- Fleet renewal
- Dedicated tracks
- Other investments
- Public safety
- Maintenance Centers and stations
- Grade crossings

## IMPROVING RAIL SERVICE

"VIA Rail has developed a proposal for a high-frequency rail service within the Windsor-Quebec City corridor that could see VIA Rail operate on dedicated tracks exclusive to its services. This could permit increased service frequencies, improved on-time performance and reduced trip times." Federal Budget 2016

## THE FUTURE OF VIA RAIL

- Service improvements
- More frequencies
- More reliable service
- Shorter trips
- Cleaner air
- Productive travel
- Connected cities
- A better future





**#VIA\_RAIL** 

# IS ON BOARD EST PARTANT